Quality Acrylic Bath

I C S Quality Acrylic Baths

Custom Manufacturing

www.ICSQUALITYBATHS.com

Clearwater, Florida

813-671-9505

Builder Series Bath - 208 D 59x35x21

5 flow adjustable and directional jets

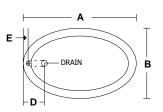
1 pump (1.25 BHP)

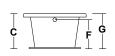
7.2 Amps

(1) on/off Air Switch

Silent air induction

Operating Gallons - 40 gal. reg. usage





59" A Length 35" B Width 21" C Height

7.5" D Edge of Tub to Center of Drain
2" E Edge of Tub to Center of Waste
18" F Base of Tub to Center of Overflow

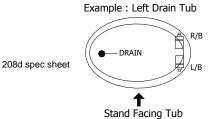
Model: Specifications

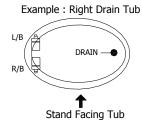
19" G Bottom of Lip to Floor



Model: Pump Locations







THE TOTALLY INSULATED BATH...

Each Premium Bath is surrounded by high density urethane foam insulation.

THE INSULATION EFFECTIVELY...

Retains Heat Eliminates Motor Noise Eliminates In-Line Heater Protects Plumbing & Bath Shell

Optional Features Available:

- * Tri-ssage Control with "3" Distinct Flow Rates
- * Mood or LED Light
- * Contoured Neck Support Pillow or Neck Jet Pillow
- * Polished Brass, Polished Chrome or Brushed Nickel Trim
- * Whirly Triple Spinning Jets